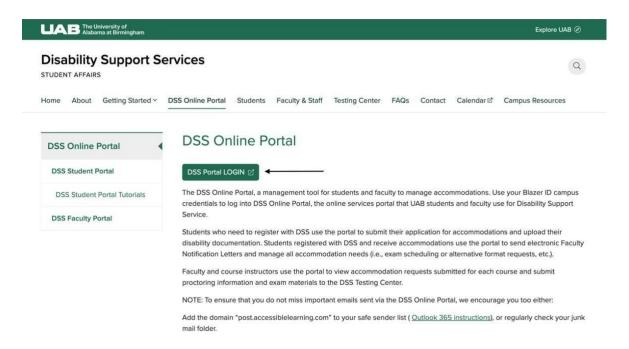
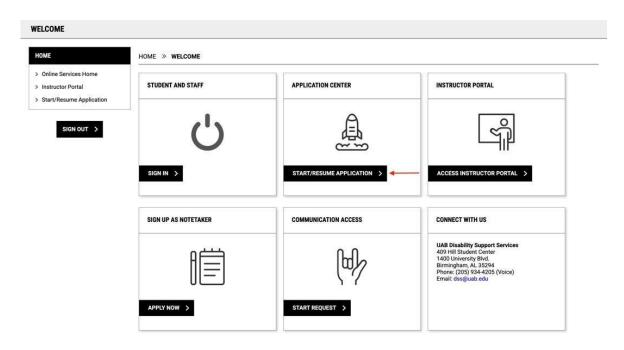
Apply for Disability Support Services

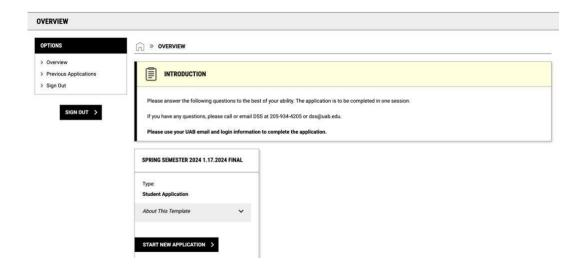
1. Visit the **DSS Online Portal** on the DSS webpage.



2. This will bring you to the DSS Portal login screen. New applicants will be able to apply for services by clicking start/resume application in the Application Center.



3. Complete and submit the DSS student application to the best of your ability.



- 4. You will receive an email notifying you DSS has received your application and explaining your next steps.
 - If you can't finish the application, you can save your work as a draft and return
 to it later. Please complete your application to be eligible for registration for
 DSS services within three weeks from when your draft was saved. If you have
 not completed your application, it will become archived in the DSS system.

