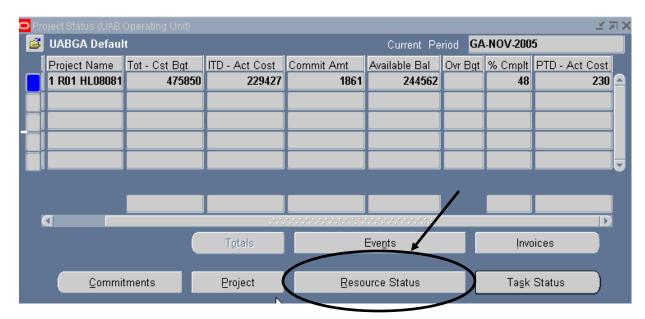


## UAB GA End User Project Status Inquiry Resource Status

Detailed information regarding the use of a project budget by expenditure type is found by clicking the **Resource Status** button.

1. From the Project Status window, click on the Resource Status button.

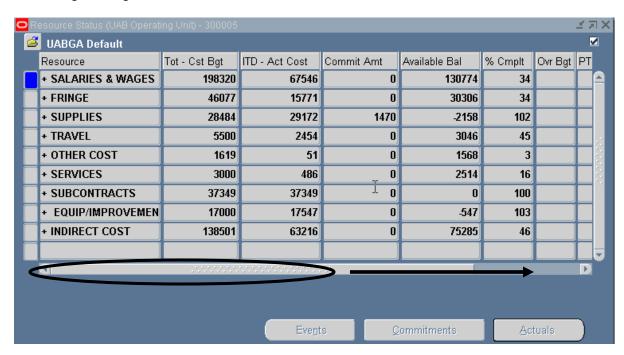


**Note**: Most attribute information related to a project is maintained at the Award level and is accessible through the **AWARD STATUS INQUIRY** function.

The type of information contained in this window is equivalent to that maintained at the Award level. However, remember that the resource status for the entire project is displayed in this view, regardless of funding source.

## UAB GA End User Project Status Inquiry Resource Status

2. To see more information related to the resource status details for this project, scroll to the right using the scroll bar at the bottom of this window.



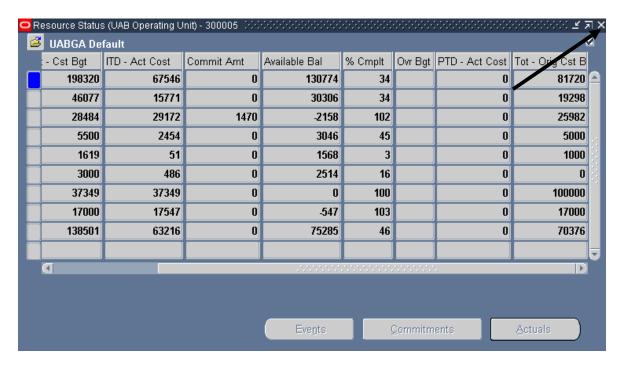
A description of the fields listed in the **RESOURCE STATUS** window is detailed below.

RESOURCE	Expanditure type estagorics
	Expenditure type categories.
RESOURCE NAME	Name of a category (labor, services, materials, equipment, etc.) used to
	track, complete, and account for project work.
OVR BGT	If a "*" appears in this field, indicates that spending for this resource
	exceeds budgeted amount.
ITD-REV BGT	Not in use at UAB.
ITD-ACT REV	Not in use at UAB.
ITD-CST BGT	Inception-to-date total cost budget for resource.
ITD-ACT COST	Inception-to-date total amount of actuals for resource.
COMMIT AMT	Total amount of commitments for resource.
PTD-ACT Cost	Period-to-date actuals for resource.
Tot-Cst Bgt	Total cost budget.
Tot-Orig Cst	Total original cost budget.
BGT	
FIN % CMPLT	Percent of resource budget used.
EST TO CMPLT	Budget remaining for resource (rounded).

Created 10/01/2005 2

## UAB GA End User Project Status Inquiry Resource Status

3. Click once on the **X** in the top, right-hand corner of this window to return to the main **PROJECT STATUS** window.



Created 10/01/2005 3