

## **Report Parameters**



### Report Type

Summary (GL MAST)	the Oracle General Ledger.
Balances Report (GL MASB)	Object code balance report that includes current month actual, revised
	budget, FYTD actual, commitments, and available budget amounts for

GL accounts.

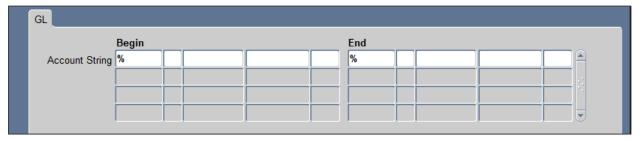
### Begin/End Period & Deliver To Person

Begin Period	Choose the appropriate Begin Period value (MMM-YYYY). Enter the value
	directly into the field, or use the drop-down to choose the correct period (for
	<b>EOM reporting</b> , choose the period that just ended).
<b>End Period</b>	Choose the appropriate End Period value (MMM-YYYY). Enter the value directly
	into the field, or use the drop-down to choose the correct period (for <b>EOM</b>
	reporting, choose the period that just ended).
<b>Deliver To Person</b>	Enter the Deliver to Person's name directly into the field (LAST, FIRST M), or use
	the 3-dot LOV () to open the Deliver To Person (DTP) search box.

**NOTE:** In order to get results <u>for a DTP other than yourself</u>, you must have access to the Org range(s) associated to that employee.

### **Account Strings**

The MAST and MASB reports can be run for a specific Account, Account range, or for all GL accounts you have access to.



Last Updated: 9/28/21

#### The University of Alabama at Birmingham

## GL End User: UAB Account Statements

Specific Account(s)/Range Enter Account values directly into the corresponding Begin and/or End

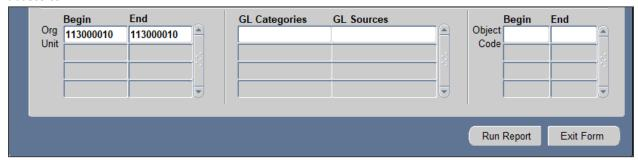
Account String fields (ASBOF).

Accessible GL Account(s) Enter the percent sign wildcard (%) in the Begin and End fields.

Do not leave Account String fields blank.

### Org Unit

The MAST and MASB reports can be run for a specific Organization or Organization range you have access to.



Org Unit Begin Enter Organization number into the field.

**Org Unit End** Enter Organization number into the field.

- End Org will be the same if reporting on single Org
- End Org will be last Org in Org Range if reporting on a range

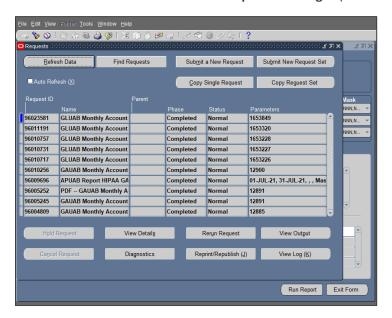
# Run Report



**NOTE:** Do <u>not</u> run report without values in Account String fields (either ASBOF or percent sign wildcard (%)) – no data will be returned

Click the **Run Report** button to submit the completed form.

Report output will be available in the Oracle **Concurrent Requests Manager** (View > Requests > Find).



Last Updated: 9/28/21 2