

## PRUAB Report Position Hospital RPTPR210 (Position Hospital Control Report)

The Position Hospital Control Report is for use by *UAB Hospital/LLC Organizations* only; it provides a listing of the current UAB Hospital Position Strings along with the mirrored LLC Position Strings. The Position Hospital Control Report also provides Oracle HR Data on the employees occupying the UAB Hospital/LLC Position Strings. \*\*Report results are restricted to the requestor's defined Blazer ID access.

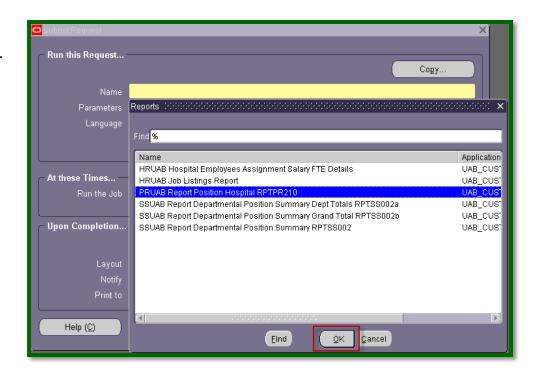
The purpose of this report is to assist UAB Hospital/LLC Organizations with safeguarding position string integrity and ensure UAB Hospital/LLC employees are affiliated with the correct entity (UAB/LLC).

## Contact Hospital Personnel Support Services when:

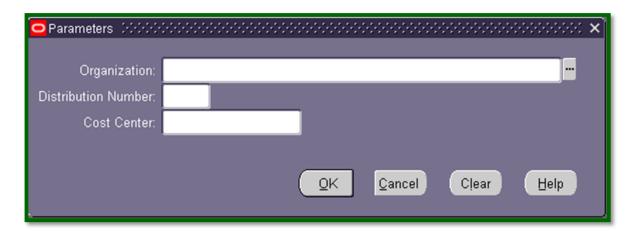
- Changes need to be made to a requestor's report access
- Report access needs to be assigned to a new requestor
- A requestor's report access needs to be end dated

UAB Hosp Position Update (RMS) > UAB Processes and Reports > Submit Processes UAB HR Officer > Run Reports > Submit Processes

 Select PRUAB REPORT POSITION HOSPITAL RPTPR210 from the LOV and click OK.

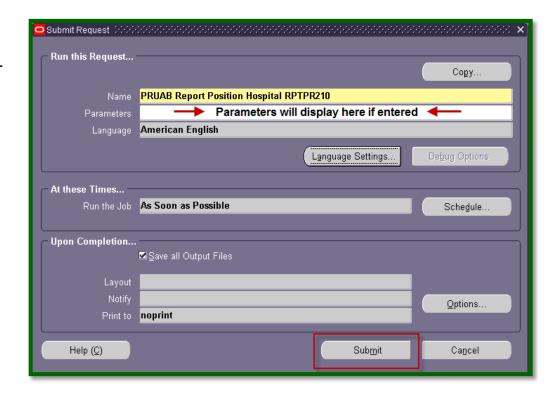


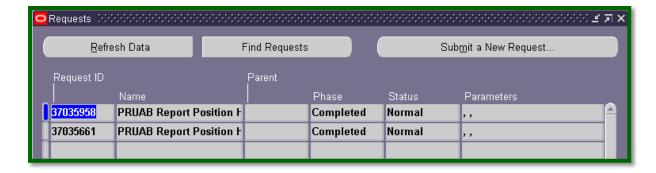
2. The **PARAMETER** box opens, enter parameters if desired. Click on the **OK** button.



<u>Note:</u> Report may be submitted without parameters; however, the use of parameters will help to define report results. \*Report results are restricted to the requestor's defined Blazer ID access. Entering parameters not defined by the requestor's Blazer ID will result in no data returning.

 Click on the SUBMIT button located at the bottom of the SUBMIT REQUEST form to generate report.

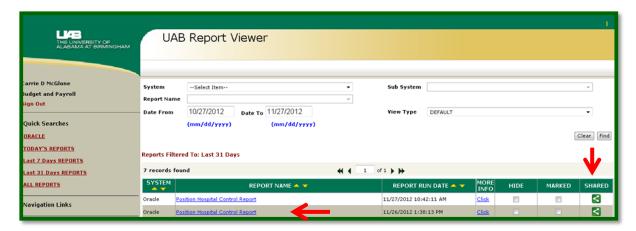




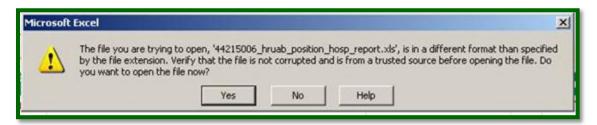
Once the report phase is "Completed", the report can be accessed in the <u>UAB Report</u> <u>Viewer System</u>.

(Note: An email notification from <u>UAB Report Viewer < UABRPTVW @cognosdb.it.uab.edu></u> will be sent to the requestor's Blazer ID email account; however, there could be an overnight delay in receiving the email notification.)

Once logged into the <u>UAB Report Viewer System</u> click on the **Report Name** to open the report. (The report may be shared by clicking on the **Shared** icon and entering the Blazer ID of the person to receive the report. The report will then be available in that person's UAB Report Viewer).



If the below **Microsoft Excel** message displays, click on **YES** to proceed with opening the report.



To view a sample report which includes a brief narrative of each column, scroll down to next page.

AS OF DATE	CROSSWALK ORG	CROSSWALK DISTRIBUTION NUMBER	POSITION JOB NUMBER	POSITION COST CENTER	POSITION RECLASS DATE	UAB POSITION_STRING	OCC CODE
23-Oct-12	709400000	06	90706	7110020000		709400000.90706.7110020000	HN010N0
23-Oct-12	709400000	06	90806	7110020000		709400000.90806.7110020000	HN010N0
23-Oct-12	709400000	06	91006	7110020000		709400000.91006.7110020000	HN010N0
23-Oct-12	709400000	06	92006	7110020000		709400000.92006.7110020000	HP216N0
23 7 t-12	709 🔊 000	06	75606	711 7 0000	<u>?</u>	709400000.75 <mark>(%)</mark> 7110020000	HIV 77NO
23-0ct-12	709400000	06	76106	7110020000	Ö	709400000.761%.7110020000	HNO-NO
23-Oct-12	709400000	<mark>06</mark>	<mark>61206</mark>	7110020000	120722	709400000.61206.7110020000.120722	HN010N2
23-Oct-12	709400000	06	73506	7110020000	120722	709400000.73506.7110020000.120722	HN010N2
23-Oct-12	709400000	06	78406	7110020000	120722	709400000.78406.7110020000.120722	HN010N2
23-Oct-12	709400000	06	73306	7110020000	120722	709400000.73306.7110020000.120722	HN010N2
23-Oct-12	709400000	16	80116	7110030000		709400000.80116.7110030000	HN010N0
23-Oct-12	709400000	16	80316	7110030000		709400000.80316.7110030000	CP315N0
23-Oct-12	709400000	16	81016	7110030000		709400000.81016.7110030000	CP315N0
23-Oct-12	709400000	16	73316	7110030000		709400000.73316.7110030000	HN010N0
23-Oct-12	709400000	16	76316	7110030000		709400000.76316.7110030000	CP315N0

	LLC/UAB POSITION					
	NO		FILLED/		EMPLOYEE	
<b>UAB POSITION TITLE</b>	INDICATOR	LLC POSITION_STRING	VACANT	ENTITY	NUMBER	EMPLOYEE NAME
RN		799999999.90706.7110020000	N			
RN		799999999.90806.7110020000	N			
RN		799999999.91006.7110020000	N			
PATIENT CARE TECH		799999999.92006.7110020000	N			
RN (S)	?	79999999.75 5.7110020000	Y (2)	7977777H LLC	XXXXX	Example
RN ?	8	799999999.76	N P	8	Ö	8
RN II		79999999.61206.7110020000.120722	Y	11111111A UAB	XXXXXXX	Example, Two
RN II		799999999.73506.7110020000.120722	Υ	11111111A UAB	XXXXXXX	Example, Three
RN II		799999999.78406.7110020000.120722	Υ	11111111A UAB	XXXXXXX	Example, Four
RN II		799999999.73306.7110020000.120722	Υ	11111111A UAB	XXXXXXX	Example, Five
RN		79999999.80116.7110030000	N			
UNIT SECRETARY		79999999.80316.7110030000	Υ	7977777H LLC	XXXXXXX	Example, Six
UNIT SECRETARY		79999999.81016.7110030000	Υ	7977777H LLC	XXXXXXX	Example, Seve
RN		79999999.73316.7110030000	Υ	7977777H LLC	XXXXXXX	Example, Eight
UNIT SECRETARY		79999999.76316.7110030000	Υ	7977777H LLC	XXXXXXX	Example, Nine

ASSIGNMENT NUMBER	ASSIGNMENT FTE	HIRE DATE	ADJUSTED SERVICE DATE	ASSIGNMENT CATEGORY	RATE OF PAY	PAYROLL	DIFF CODE	PREMIUM CODE
XXXXXXX-2	0.9	16-إبال-12	16-tyl-12	12 Three Hour Shifts	20.1	Biwe	P1 ?	NA ?
XXXXXXX-2	(3)	?	3		? 20.1		8	
XXXXXXX	0.6	20-Dec-99	20-Dec-99	17 Weekend Staff Nurse	<mark>22.95</mark>	Biweekly	P1	H2
XXXXXXX	0.9	4-Jan-10	4-Jan-10	12 Three 12-Hour Shifts	22.28	Biweekly	P1	NA
XXXXXXX	0.9	1-Feb-10	1-Feb-10	12 Three 12-Hour Shifts	24	Biweekly	P1	NA
XXXXXXX-3	0.9	8-Sep-98	8-Sep-98	12 Three 12-Hour Shifts	29.45	Biweekly	P1	NA
XXXXXX	0.4	1-Sep-01	1-Sep-01	04 Irregular	12.38	Biweekly	G1	NA
XXXXXXX	0.4	4-Feb-08	4-Feb-08	04 Irregular	11.54	Biweekly	G1	NA
XXXXXXX	0.9	18-Jul-10	18-Jul-10	12 Three 12-Hour Shifts	21.22	Biweekly	P1	NA
XXXXXXX	0.9	24-Jan-05	24-Jan-05	12 Three 12-Hour Shifts	13.11	Biweekly	G1	NA

FUNDING SOURCE	PERCENTAGE
7110020.000.130000000.709400000.0000.8103020	100
(2)	(3)
7110020.000.130000000.709400000.0000.8103020	100
7110020.000.130000000.709400000.0000.8103020	100
7110020.000.130000000.709400000.0000.8103020	100
7110020.000.130000000.709400000.0000.8103020	100
7110030.000.130000000.709400000.0000.8104010	100
7110030.000.130000000.709400000.0000.8104010	100
7110030.000.130000000.709400000.0000.8103020	100
7110030.000.130000000.709400000.0000.8104010	100